

WATER & SEWER INFORMATION SESSION AND PUBLIC HEARING

MAYOR KATJANA BALLANTYNE

MAY 15, 2023

Demetrios G. Vidalis P.E., SHEP

Director of Water & Sewer Water & Sewer Department

Stephen C. Haynes II
Director of Finance & Admin.
Water & Sewer Department



6 to 6:30 PM

Presentation of Rate Proposal

AGENDA

6:30 to 8 PM

- Public Hearing
 - Accepting public testimony for the record (Please provide your name and address when you testify)



WATER & SEWER SERVICES

Public Health

- Clean water to your home or business
- Sanitary sewer and stormwater service for a city of nearly 85,000 residents

Fire Suppression

• Sufficient water pressure and volume for fire suppression and firefighting.



OUR CITY'S WATER & SEWER SYSTEMS INCLUDE:

116 miles of water mains

183 miles of sewer mains

29,000+ water & sewer connections

4,800+ manholes

1,600+ fire hydrants

3,600+ catch basins



WATER & SEWER IS A NOT-FOR-PROFIT SERVICE

Rate Adjustments are dictated by upgrading/replacing and maintaining the city's aging infrastructure (Capital Investment Plan [CIP]), and the support of ongoing efforts to provide adequate public health and fire suppression services.



Without sufficient revenue, we cannot

Maintain services

Make necessary repairs Replace and improve infrastructure

Comply with regulatory requirements

WATER & SEWER ENTERPRISE FUNDS ARE SEPARATE FROM THE CITY'S GENERAL FUND BUDGET

Infrastructure Improvements Massachusetts
Water
Resources
Authority Fees

Water & Sewer Bill Payments

Ongoing Maintenance and Repairs

Operational Costs

COST DRIVERS TO FY24 RATE RECOMMENDATION





INCREASE IN MWRA FEES



\$500M FOR NEEDED INFRASTRUCTURE UPGRADE AND REPLACEMENT



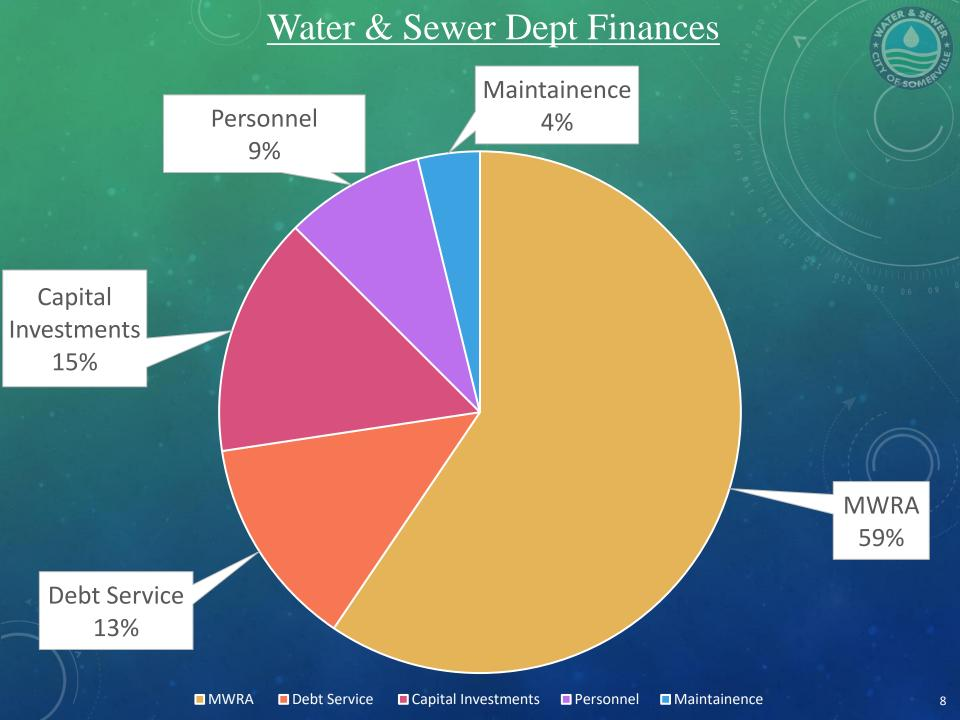


INFLATION AND
HIGHER
INTEREST
RATES



REGULATORY REQUIREMENTS **5%** MWRA Sewer Assessment Change for FY24

.25% MWRA Water
Assessment Change for FY24



MAJORITY OF WATER AND SEWER EXPENSES GO TO MWRA ASSESSMENTS



WATER

SEWER

50%

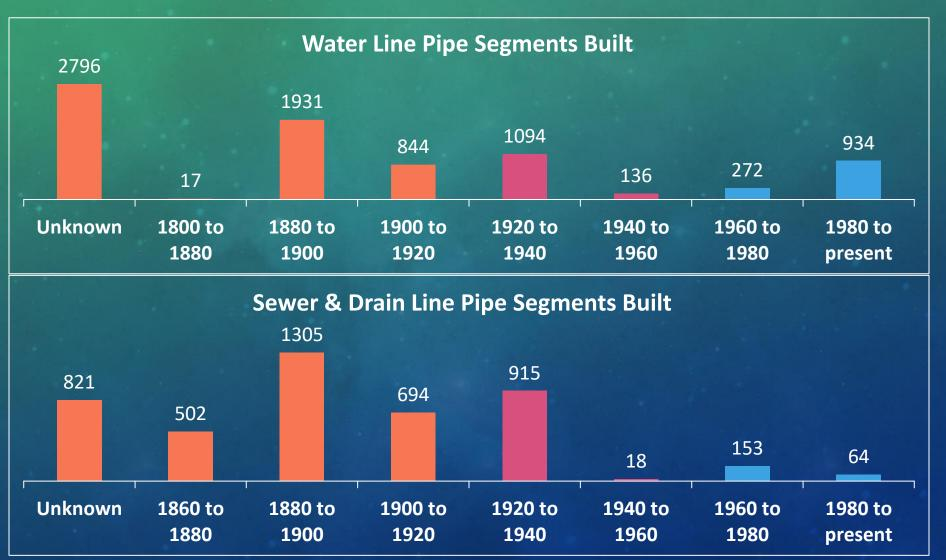
49%

Cost of water supply from MWRA as a percentage of Water Enterprise Fund Expenses

Cost of treatment of wastewater by MWRA as a percentage of Sewer Enterprise Fund Expenses

AND SOME OF SO

90% OF OUR PIPES ARE OVER 50 YEARS OLD 70% ARE OLDER THAN 100 YEARS





IMPROVEMENT PROJECTS FY2024

Sewer Projects	Amount
Somerville Ave Improvements	\$1.5M
Sewer System Evaluation Study	\$1M
Poplar St Pump Station	\$102M
Sewer Improvements	\$150K

Water Projects	Amount
MWRA Lead Line Replacement	\$200K
Spring Hill Phase 1 – Water	\$200K
City Wide Meter Replacement	\$200K
Water Improvements	\$400K

LEGACY FLOODING PROBLEMS





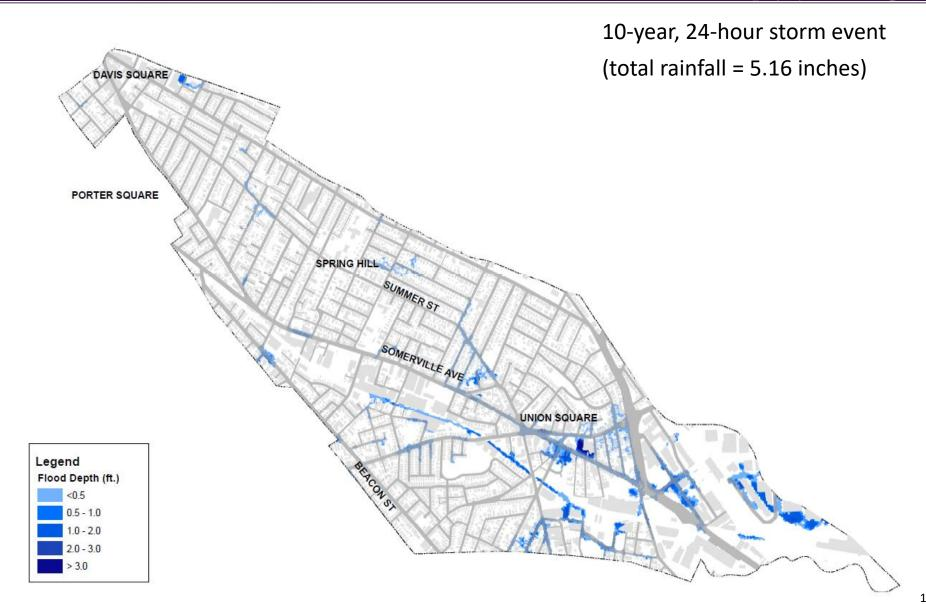








FEDOODING BENTATION





CITY WIDE METER REPLACEMENT PROGRAM

- No Charge for Meter or Replacement Work
- Replacement currently underway
- Property owners will be/have been notified to schedule an appointment (3rd party vendor Mass Installation, Inc.)

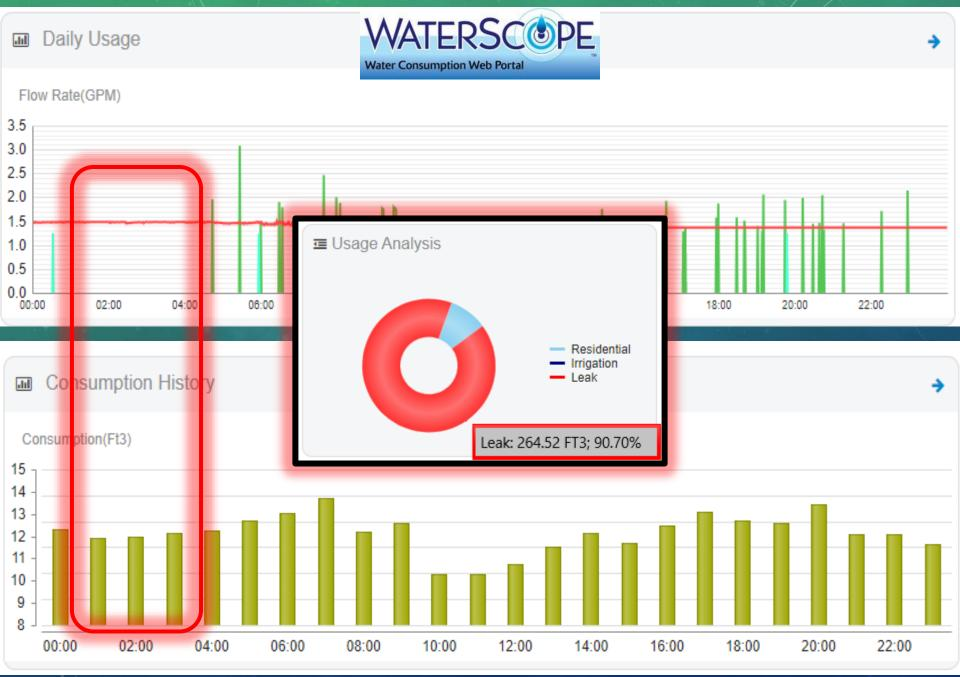
PLEASE, KEEP YOUR PROPERTY'S PHONE NUMBER UP TO DATE!





If you would like to receive information/alerts on your water/sewer usage please contact Mass Installation, Inc. at 1-800-933-1360 or email the information to customerservice@massinstallation.com with the Subject:

WaterScope Opt-In



PROPOSED RATE ADJUSTMENTS FOR FISCAL YEAR 2024

Base Charges

No Change Water Rates

11% Increase Sewer Rates

17% Increase



FY24 WATER AND SEWER RESIDENTIAL RATES

Unit*)			
Tier Range (per CCF)	Water	Sewer	Combined
0-8	\$5.53	\$11.41	\$16.94
9-13	\$6.17	\$12.68	\$18.85
14-67	\$8.88	\$16.18	\$25.06
68-133	\$9.30	\$16.97	\$26.27
	Tier Range (per CCF) 0-8 9-13 14-67	Unit*) Tier Range (per CCF) 0-8 \$5.53 9-13 \$6.17 14-67 \$8.88	Unit*) Tier Range (per CCF) Water Sewer 0-8 \$5.53 \$11.41 9-13 \$6.17 \$12.68 14-67 \$8.88 \$16.18

\$9.67

\$17.57

Over 133

Tier 4

\$27.24





FY 2024 Commercial Volumetric Charges (\$/Billing Unit*)

Tier	Tier Range (per CCF)	Water	Sewer	Combined
Tier 1	0-13	\$6.17	\$12.68	\$18.85
Tier 2	14-67	\$8.88	\$16.18	\$25.06
Tier 3	68-133	\$9.30	\$16.97	\$26.27
Tier 4	Over 133	\$9.67	\$17.57	\$27.24



KEY CUSTOMER IMPACTS

Total Change in Annual Costs for Various Billing Units (including base & volumetric	C
charges, amended)	

Total Units per Bill (in	FY 2023	FY 2024	\$ Change	
CCF)	Annual Total	Annual Total	(FY 2024 - FY 2023)	% Change
15 (average condo unit)	\$919	\$1,020	\$101	10%
18 (average single-family home)	\$1,118	\$1,245	\$127	10%
30 (average two-family home)	\$1,912	\$2,147	\$235	11%
42 (average three-family home)	\$2,707	\$3,050	\$343	11%
110 (average 8-unit apartment building)	\$6583	\$8,318	\$971	12%





INCREASE IN MWRA FEES



UPGRADE AND
REPLACE
AGING
INFRASTRUCTURE



INFLATION AND HIGHER INTEREST RATES



REGULATORY REQUIREMENTS



FINANCIAL ASSISTANCE AND RESOURCES AVAILABLE FOR RESIDENTS

- Ongoing policy of no water shut-offs for non-payment
- Exemptions for seniors and others (e.g., clauses 17D and 41C)
 - Visit the Assessor's office page on the City
 Website https://www.somervillema.gov/departments/finance/assessing
- Water Affordability program
 - Call (617)665-6234
 - cambridgema.gov/iwantto/applyforfuelassistance



WATER AFFORDABILITY PROGRAM





UPCOMING CITY ASSISTANCE PROGRAM



- Preliminary program details:
 - Owner-occupied households
 - This program, initially, will be a three-year pilot program, set to begin accepting applications in 2024
 - \$500/\$1000 tiered assistance
- Updated Abatement Policy

UPCOMING CITY ASSISTANCE PROGRAM TIERS

Eligible Income Range	Number of Owner- Occupied Homes	Prospective Annual Assistance Amount
\$0 to \$19,999	959	\$1000
\$20,000 to \$49,999	1251	\$500



PUBLIC HEARING

- Public Hearing will begin promptly at 6:30PM
 - Please write your name in the Q&A box and you will be called on in order
 - Written comments may be submitted by 6:00 p.m. on Monday May 22nd, 2023 to:
 - water@somervillema.gov or mail to
 - Demetrios Vidalis, P.E., SHEP, Director of Water and Sewer 17 Franey Rd, Somerville, MA 02145